

#### BAV19W-BAV21W

Technical Data Data Sheet N0591, Rev. D



# BAV19W-BAV21W SURFACE MOUNT FAST SWITCHING DIODE



# **Schematic & Pin Configuration**



### Features

- High Conductance
- Fast Switching
- Surface Mount Package Ideally Suited for Automatic Insertion
- For General Purpose Switching Applications
- This is a Halogen Free Device
- All SMC parts are traceable to the wafer lot
- Additional testing can be offered upon request

## Mechanical Characteristics

- Case: SOD-123, Molded Plastic
- Terminals: Plated Leads Solderable per MIL-STD-202, Method 208
- Polarity: Cathode Band
- Weight: 0.01 grams(approx)

### Maximum Ratings@T<sub>A</sub>=25°C unless otherwise specified

Characteristic	Symbol	BAV19W	BAV20W	BAV21W	Units
Non-Repetitive Peak Reverse Voltage	V <sub>RM</sub>	120	200	250	V
Peak Repetitive Peak Reverse Voltage Working Peak Reverse Voltage DC Blocking Voltage	V <sub>RRM</sub> V <sub>RWM</sub> V <sub>R</sub>	100	150	200	V
RMS Reverse Voltage	V <sub>R(RMS)</sub>	71	106	141	
Average Rectified Output Current	lo	200		mA	
Non-Repetitive Peak Forward Surge Current 8.3ms Single half sine-wave superimposed on rated load (JEDEC Method) @t=8.3ms	I <sub>FSM</sub>	2.0		A	
Power Dissipation	Pd	500		mW	
Typical Thermal Resistance Junction to Ambient	R <sub>0JA</sub>	250		°C/W	
Junction Temperature Range	TJ	150		°C	
Storage Temperature Range	T <sub>STG</sub>	-65 to +150		°C	

• http://www.smc-diodes.com - sales@ smc-diodes.com •



### BAV19W-BAV21W

#### Technical Data Data Sheet N0591, Rev. D

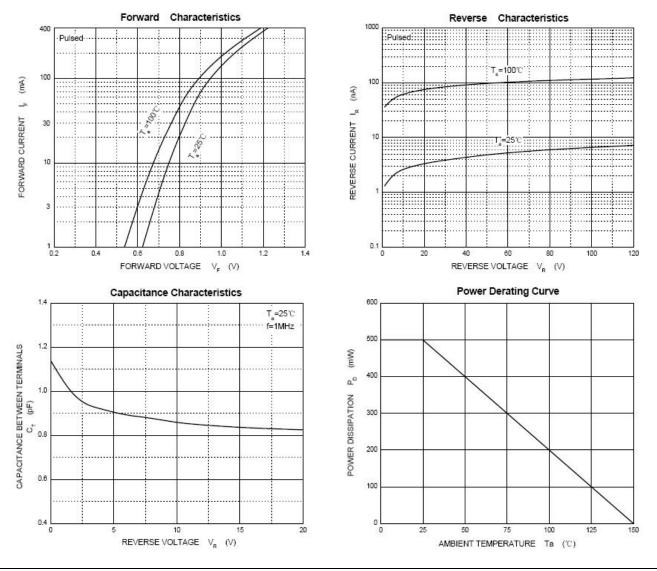
RoHS HF

# Electrical Characteristics@T<sub>A</sub>=25°C unless otherwise specified

Characteristic	Symbol	Test Condition	Min	Тур	Мах	Units
Forward Voltage*	VF	I <sub>F</sub> =100mA I <sub>F</sub> =200mA	-	-	1.0 1.25	V
Reverse Leakage Current* BAV19W BAV20W BAV21W	I <sub>R</sub>	V <sub>R</sub> =100V V <sub>R</sub> =150V V <sub>R</sub> =200V	-	-	0.1 0.1 0.1	μΑ
Diode capacitance	Ст	V <sub>R</sub> =0V,f=1.0MHz	-	-	5	pF
Reverse recovery time	t <sub>rr</sub>	I <sub>F</sub> = I <sub>R</sub> =30mA, I <sub>rr</sub> =0.1×I <sub>R</sub> ,R <sub>L</sub> =100 Ω	-	-	50	ns

\* Pulse width < 300  $\mu$ s, duty cycle < 2%

# **Ratings and Characteristics Curves**



China - Germany - Korea - Singapore - United States
 http://www.smc-diodes.com - sales@ smc-diodes.com



#### Technical Data Data Sheet N0591, Rev. D

#### BAV19W-BAV21W



Inches

## **Ordering Information**

Device	Package	Shipping
BAV19W-BAV21W	SOD-123 (Pb-Free)	3000pcs / reel
BAV19WTR- BAV21WTR	SOD-123 (Pb-Free)	3000pcs / reel

For information on tape and reel specifications, including part orientation and tape sizes, please refer to our tape and reel packaging specification.

# **Marking Diagram**

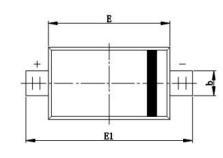
Marking before 16441(Date Code		
Part Number	Device Marking Code	
BAV19W	A8	
BAV20W	A80	
BAV21W	A82	

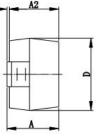
Marking from 16441(Date Code)

Part Number	Device Marking Code
BAV19W	A8 •
BAV20W	T2 •
BAV21W	T3 •

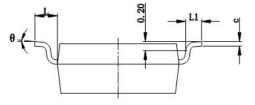
SYMBOL

# **Mechanical Dimensions SOD-123**





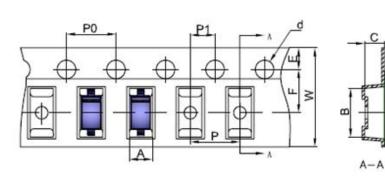
<u>A1</u>



#### MIN. MAX. MIN. MAX. 0.041 0.049 1.050 1.250 А 0.000 0.100 0.000 0.004 A1 A2 1.050 1.150 0.041 0.045 0.450 0.650 0.018 0.026 b 0.080 0.150 0.003 0.006 С D 1.500 1.700 0.059 0.067 0.110 Е 2.600 2.800 0.102 E1 3.550 3.850 0.140 0.152 0.020 REF. L 0.500 REF. 0.250 0.010 L1 0.450 0.018 θ 0° 8° 0° 8°

Millimeters

## **Carrier Tape Specification SOD-123**



SYMBOL	Millimeters		
STWIDOL	Min.	Max.	
A	1.80	1.90	
В	3.89	3.99	
С	1.52	1.62	
d	1.45	1.65	
E	1.65	1.85	
F	3.40	3.60	
Р	3.90	4.10	
P0	3.90	4.10	
P1	1.90	2.10	
W	7.90	8.30	

- China Germany Korea Singapore United States •
- http://www.smc-diodes.com sales@ smc-diodes.com •



#### Technical Data Data Sheet N0591, Rev. D

#### BAV19W-BAV21W



#### DISCLAIMER:

1- The information given herein, including the specifications and dimensions, is subject to change without prior notice to improve product characteristics. Before ordering, purchasers are advised to contact the SMC Diode Solutions sales department for the latest version of the datasheet(s).

2- In cases where extremely high reliability is required (such as use in nuclear power control, aerospace and aviation, traffic equipment, medical equipment, and safety equipment), safety should be ensured by using semiconductor devices that feature assured safety or by means of users' fail-safe precautions or other arrangement.

3- In no event shall SMC Diode Solutions be liable for any damages that may result from an accident or any other cause during operation of the user's units according to the datasheet(s). SMC Diode Solution assumes no responsibility for any intellectual property claims or any other problems that may result from applications of information, products or circuits described in the datasheets.
4- In no event shall SMC Diode Solutions be liable for any failure in a semiconductor device or any secondary damage resulting from use at a value exceeding the absolute maximum rating.

5- No license is granted by the datasheet(s) under any patents or other rights of any third party or SMC Diode Solutions.
6- The datasheet(s) may not be reproduced or duplicated, in any form, in whole or part, without the expressed written permission of SMC Diode Solutions.

7- The products (technologies) described in the datasheet(s) are not to be provided to any party whose purpose in their application will hinder maintenance of international peace and safety nor are they to be applied to that purpose by their direct purchasers or any third party. When exporting these products (technologies), the necessary procedures are to be taken in accordance with related laws and regulations..

## • China - Germany - Korea - Singapore - United States •

http://www.smc-diodes.com - sales@ smc-diodes.com -